
# Konzumace alkoholu a metabolické změny



Tomáš Zima

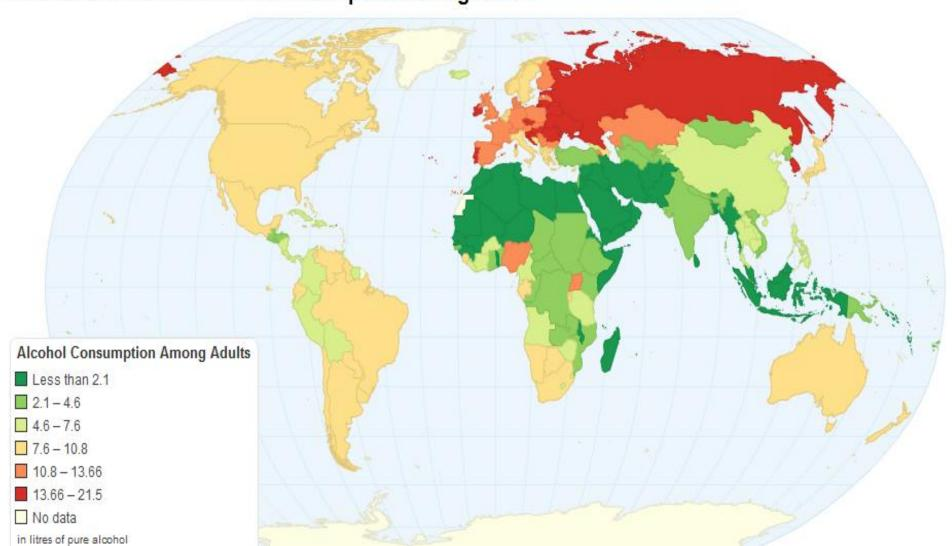


Brno 9. května 2018

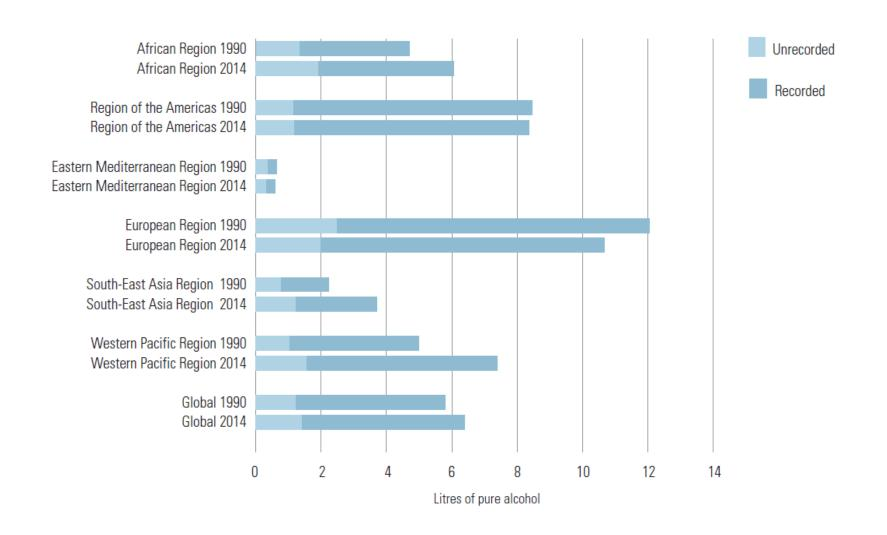


## Alcohol Consumption Worldwide

**Current Worldwide Alcohol Consumption Among Adults** 



## Alcohol consumption per capita 1990-2014



## Trends in adults per capita alcohol consumption in different countries

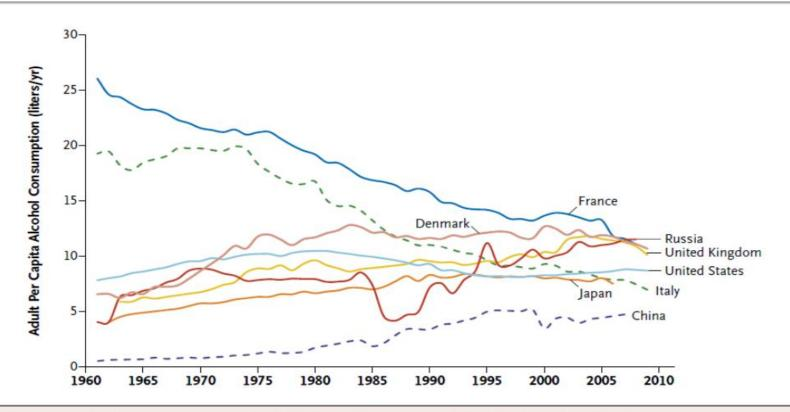


Figure 3. Trends in Recorded Per Capita Alcohol Consumption by Adults in Selected Countries.

In addition to recorded consumption, there is unrecorded consumption in some countries. For example, in 2005, adult per capita unrecorded consumption was estimated to be less than 0.5 liters per year in Japan and France; 1 to 2 liters per year in China, the United Kingdom, and the United States; and close to 5 liters per year in Russia. Data are from the WHO Global Information System on Alcohol and Health (http://apps.who.int/gho/data/node .main.GISAH).

### Increase of alcohol consumption

Germany, Holand

```
1950-1990 4X
```

Czechoslovakia, Czech Republic

```
1953 - 3.1 | per capita
```

1982 - 8.9 l per capita

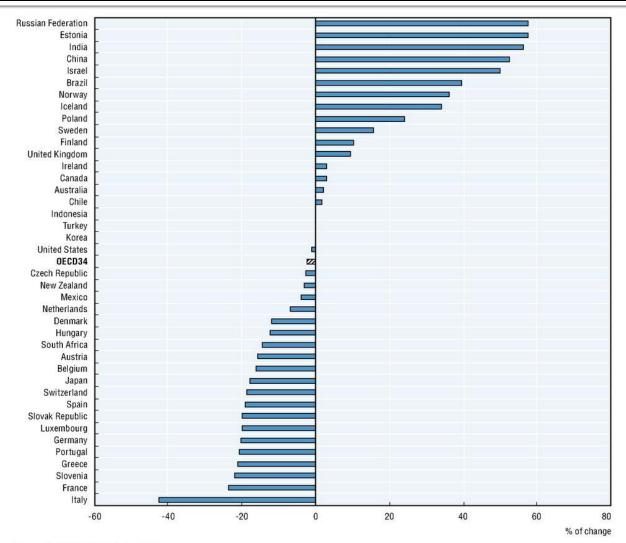
1999 - 9.9 l per capita

2002 - 10.2 | per capita

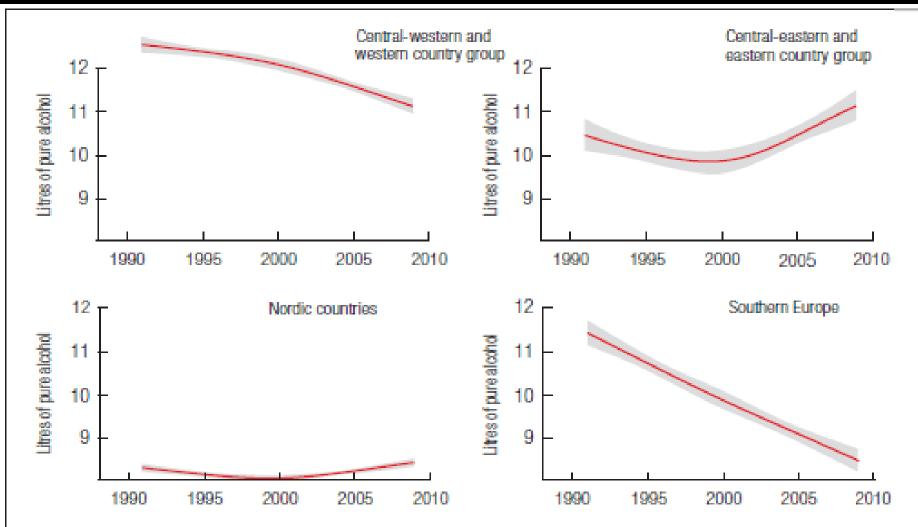
2005 - 9.8 l per capita

2017 - 9.9 | per capita

## Change in alcohol consumption among adults, 1992-2012 (or nearest year)

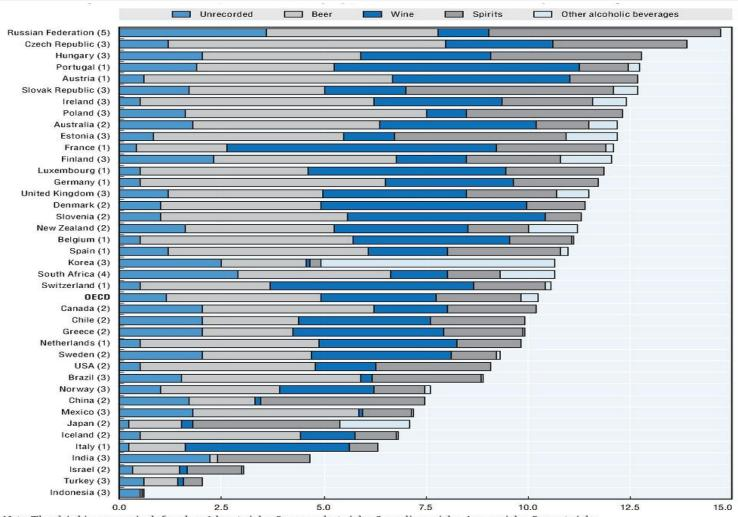


## Trends in alcohol per capita in different region in Europe



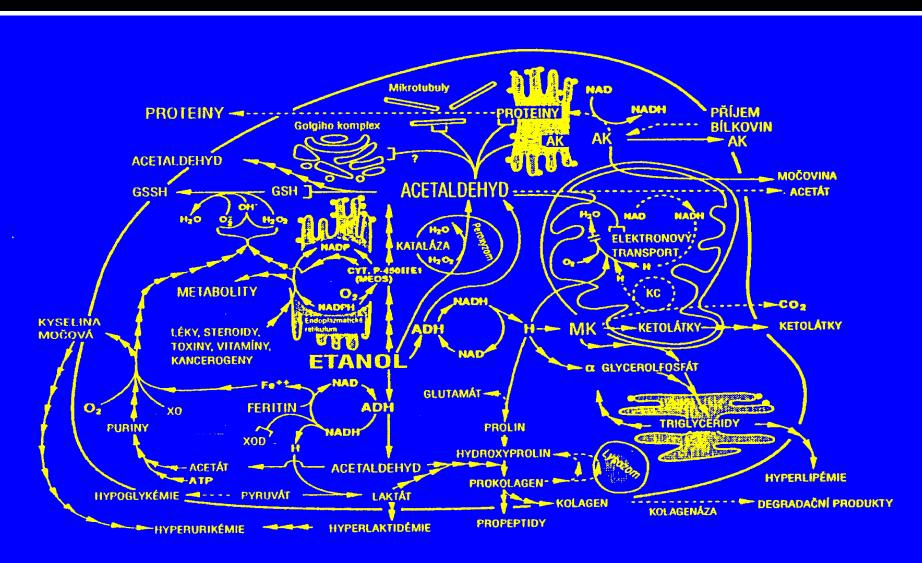
<sup>\*</sup> The 95% confidence intervals are represented as shading.

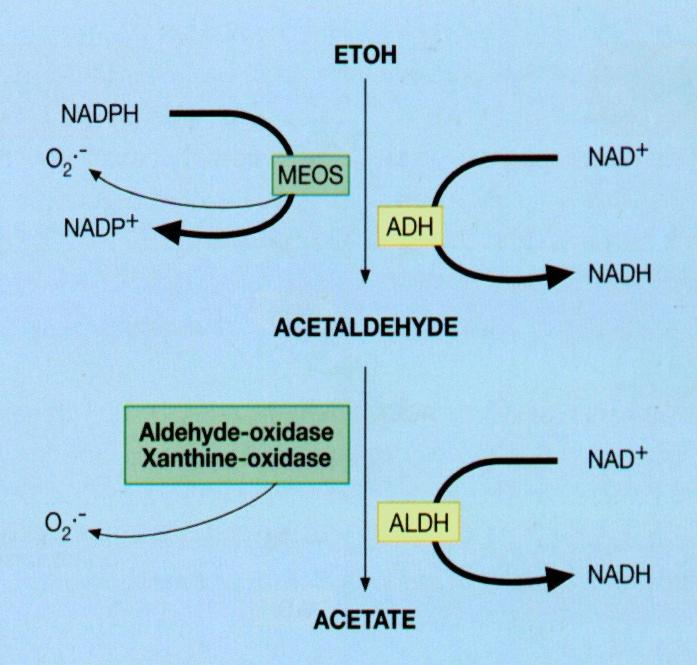
## Consumption levels by type of alcohol, and country drinking score



Note: The drinking score is defined as 1 least risky, 2 somewhat risky, 3 medium risky, 4 very risky, 5 most risky. Source: WHO GISAH database, 2014.

## Metabolisms of etanol in hepatocyte





### Metabolisms of ethanol

#### All systems should lead to toxic damage

- Alcohol dehydrogenase
  - Dimeric proteins, two active site
  - Classes I-V
  - Genes ADH 1-7
  - Proteins αβγμσχ
  - Chromosome 4
- MEOS CYP2E1
- Catalase
- Non-oxidative metabolism

### Metabolic effect I

### Via direct effect

- Membrane alterations
- Malnutrition

#### Via ADH and AlDH oxidation

- Increasing NADH
- Changing of redox potential

### Oxidation of ADH and AIDH

#### Increasing

- Lactate
- Uric acid
- Ketone bodies

#### Decreasing

- Gluconeogenesis
- Krebs cycle
- Glucuronidations
- Acidosis
- Oxidative stress

### Metabolic effects II

### Via acetaldehyde

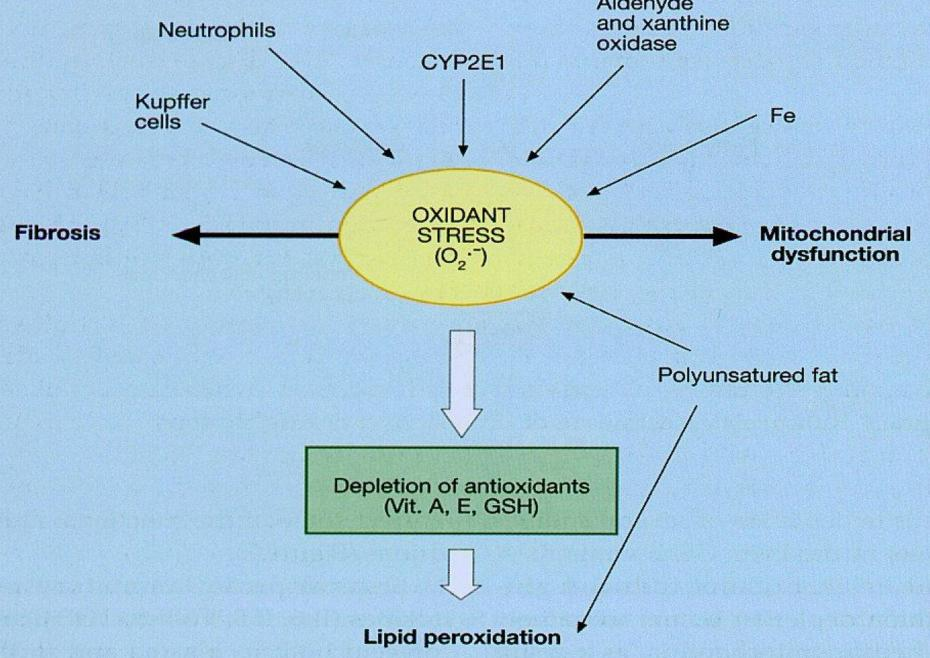
- Toxic and reactive substances
- Impairment of mitochondrial transport
- Oxidative stress
- Modification of proteins and DNA
- Interferention with DNA repair
- Binds to proteins and forms neoantigens
- Delays cell cyle progression

### Metabolic effects III

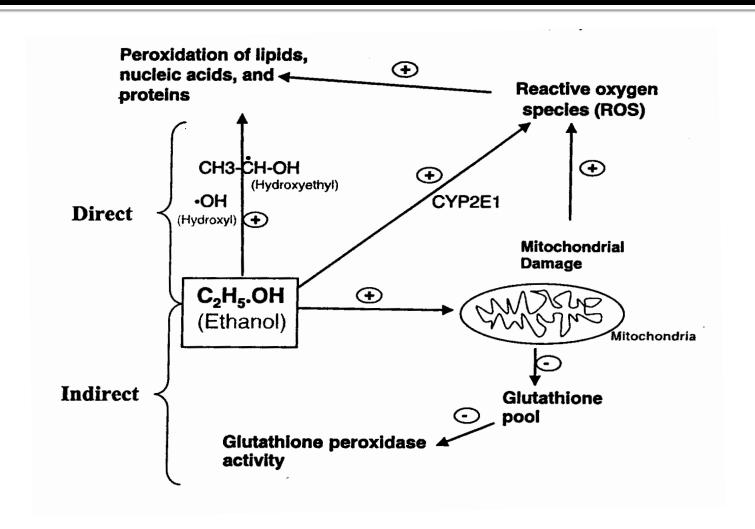
#### Via MEOS

- Activation of hepatotoxins and cancerogens
- Changes of oxidation of alcohols e.g. retinol
- Increasing of beta-oxidation of fatty acids and esterification of fatty acids

### OXIDATIVE STRESS AND ETHANQL METABOLISM



## Ethanol-induced oxidative stress mechanisms



#### Alcohol related diseases I

#### Liver diseases

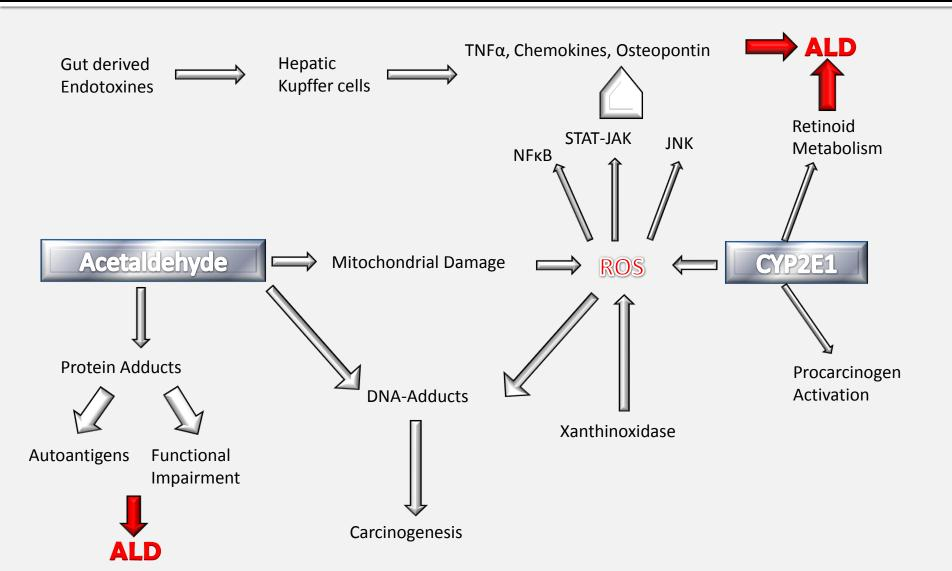
- Alcohol is the most frequent cause of liver cirrhosis in Europe and US
- Alcoholic liver disease constitutes 1/3 1/2 of patients indicated for liver transplantation.
- Injuries
- Nutritional deficiencies
- Cardiovascular diseases
- Cancer

## Major theories of alcohol liver damage

#### Steatosis – fibrosis – cirhossis - carcinoma

- Neutrophil infiltration
- Centrilobular hypoxia
- Genetic factors
- Antigenic adduct formation derived from lipid peroxidation products 4HNE and MDA
- Action of injurious cytokines, endotoxin,

## Acetaldehyde and CYP2E1 as Pathogenetical Factors in ALD

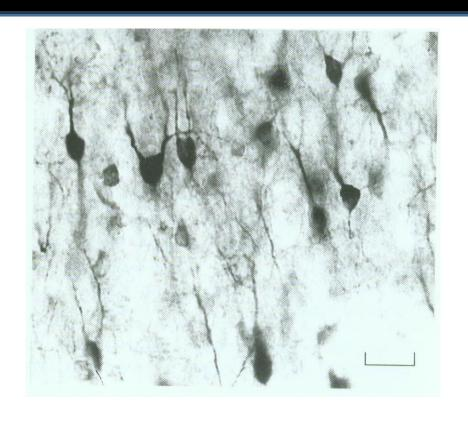


#### Alcohol related diseases II

- Damage of nervous system
- Development of osteoporosis
- Pancreas damage
  - Chronic pancreatitis 50%
- Fetal alcohol syndrome
  - 1.3 new born child /1000 child
    - Hypotrofy of fetus
    - Changes of intelect
- Myopathy and cardiomyopathy

Acute and chronic myopathy,

## NADPH-diaphorase positive neurons – stratum griseum superficiale





Controls

Ethanol-fed rats

Zima et al

#### Alcohol and cancers

- Upper digestive tract
  - 25-68 % risk factor alcohol
  - very common, especially in Europe
  - 5.2% of all cancer cases worldwide
  - 6.4% of all cancer cases in Europe
- Liver hepatocelullar carcinoma
  - 5. most frequent cancer
  - 3. most frequent cause of cancer mortality
  - Main risk factors for HCC in Europa and USA Alcohol abuse, HC, NASH
- Breast cancer controversial data
- Colon cancer
  - WHO concensus conference higher 20 g/ 12,5 g metanalysis EtOH/daily increasing the risk

### Alcohol and cancer

ORGAN	DAILY ETH	ANOL (g) WOMEN	LITERATURE
UADT	25-49 (2.3-3-6)	10-20 (4.6)	Bofetta + Garfinkel 1990 Maier + Sennwald 1994 Harty et al. 1997
LIVER	>24 (Cirrhosis)	>12 (Cirrhosis)	Burger et al. 2000 (MA)
BREAST	-	>20 >12 (1.4)	Burger et al. 2000 & Smith- Warner et al.1998 (MA) Fuchs et al. 1995 Thun et al. 1997
COLORECTUM (POLYPS)	>30-50(2.5) >30 (1.8)	>30-50(2.5) >30 (2.5)	Scheppach et al. 1999 (MA) Cho et al. 2004 (MA) Keanny et al. 1995

## Chronic alcohol consumption is a risk factor for upper alimentary tract cancer, liver cancer

Table Association Between Level of Alcohol Consumption and the Development of Certain Types of Cancer

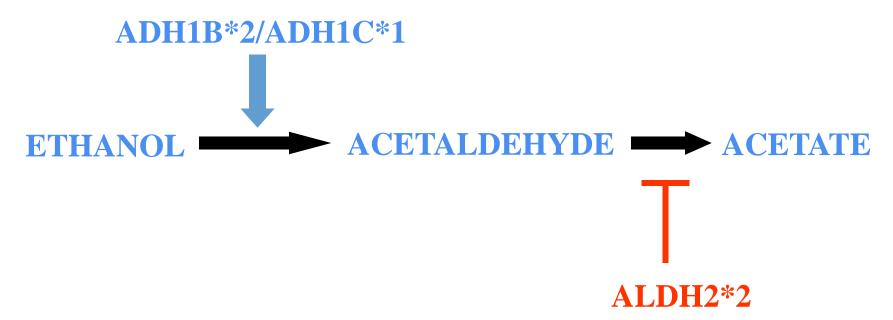
#### Pooled RR (95% Confidence Interval) Associated With Alcohol Consumption\*

Type of Cancer	25 g/day	50 g/day	100 g/day
Oral and Pharyngeal Cancer	1.75 (1.70-1.82)	2.85 (2.70-3.04)	6.01 (5.46-6.62)
Laryngeal Cancer	1.38 (1.32-1.45)	1.94 (1.78-2.11)	3.95 (3.43-4.75)
Esophageal Cancer	1.51 (1.48-1.55)	2.21 (2.11-2.31)	4.23 (3.91-4.59)
Liver Cancer	1.17 (1.11–1.23)	1.36 (1.23–1.51)	1.86 (1.53-2.27)

<sup>\*</sup>The consumption levels analyzed correspond to approximately two, four, and eight standard drinks per day, respectively. A standard drink is frequently defined as 12 fl oz of beer, 5 fl oz of wine, or 1.5 fl oz of 80-proof distilled spirits, all of which contain approximately 0.5 oz (14 g) of pure alcohol.

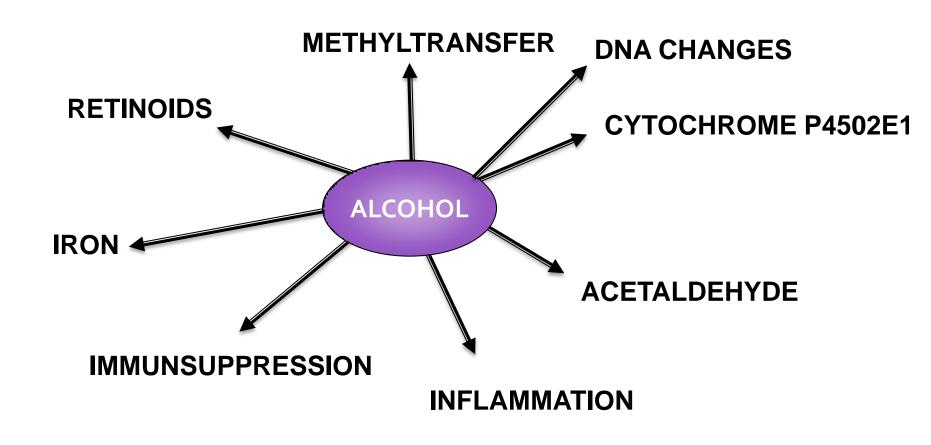
SOURCE: Bagnardi et al. 2001

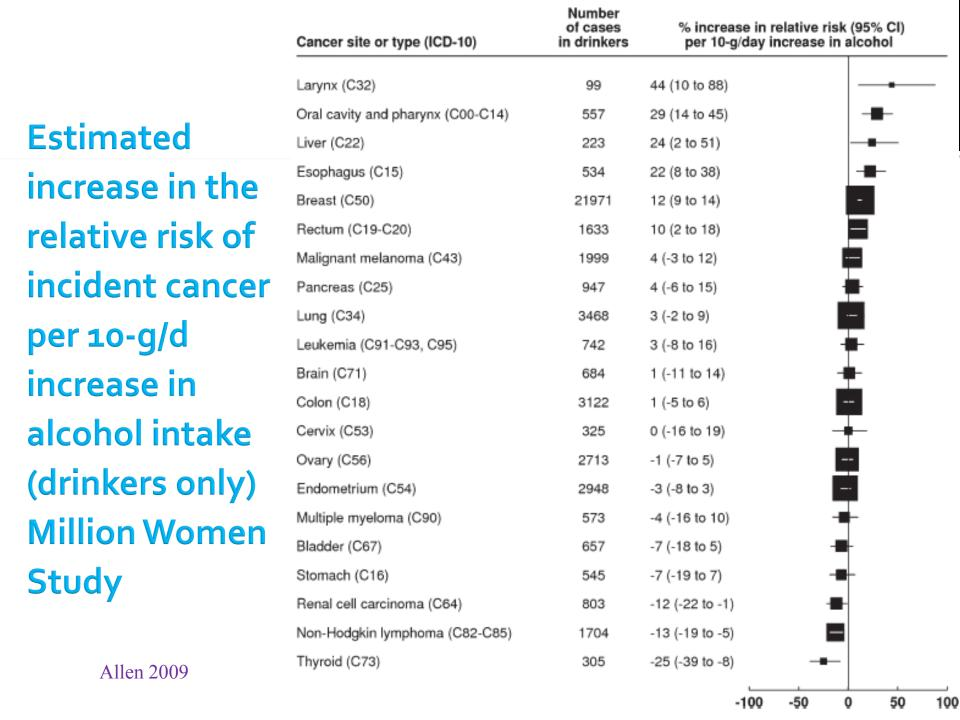
## Ethanol metabolism and ADH, AlDH Polymorphisms



- e.g ADH1B, ADH1C, ALDH2 increase in UADT Cancers in central Europen population Hashibe 2006
- ALDH2\*2 gene polymorphism is predictor of development cancer in Japanese alcoholics Yokoyama 1998

### Mechanisms of alcoholmediated carcinogenesis

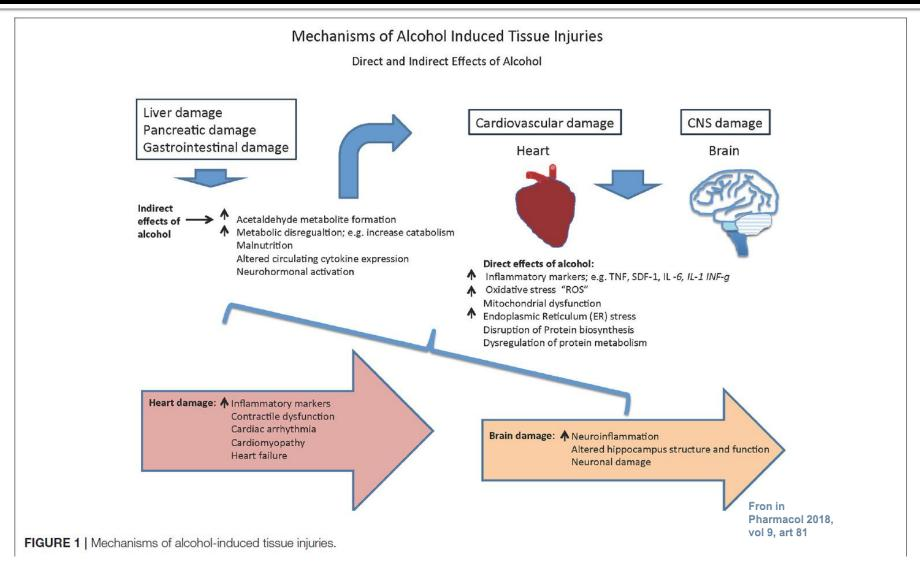




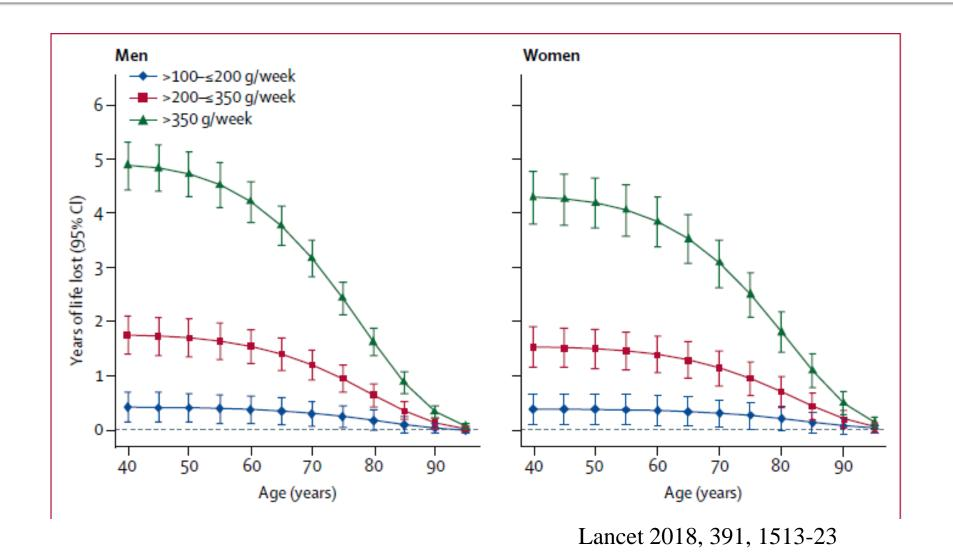
### Alcohol and cancer - conclusion

- Alcoholic beverages are carcinogenic to humans.
- 10% of all cancers in men and 3% in women could be attributed to alcohol consumption.
- The occurence of malignant tumours of the oral cavity, pharynx, larynx, oesophagus, liver, colorectal cancer and female breast is causally related to alcohol consumption.
- Association is suspected for pancreas and lung cancer.

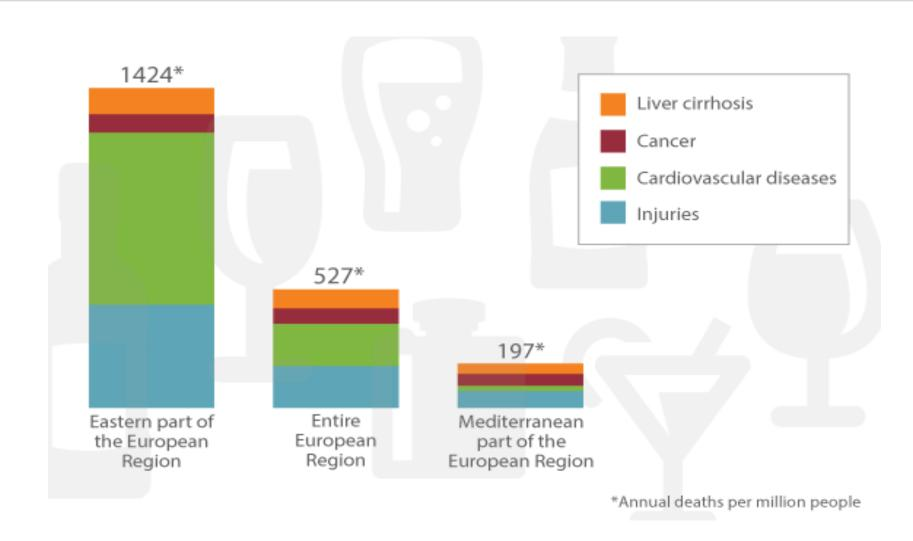
## Mechanisms of Alcohol Induced Tisssue Injuries



## Estimated future years of life lost by extent of alcohol consumption (compare - o-100g/week)



## Different risk of alcohol- related diseases in Europe – 7 x



### **Alcohol and Europe**

- EU –losses 125 mld EUR/year
- 55 million adults are estimated to drink at harmful levels in the EU (more than 40g of alcohol)
- Harmful alcohol consumption is estimated to be responsible for approximately 195 000 deaths a year in the EU due to e.g. accidents, liver disease, cancers, suicides etc.
- Harmful alcohol use is the 3rd biggest cause of early death and illness in the EU, behind tobacco and high blood pressure.
- 1 in every 7 deaths in men and 1 in every 13 deaths in women in the group aged 15–64 years was due to alcohol consumption
- Alcohol influencing to deaths in young generation (15-29 years) World 5%, Europe 25%, Eastern Europe 33%

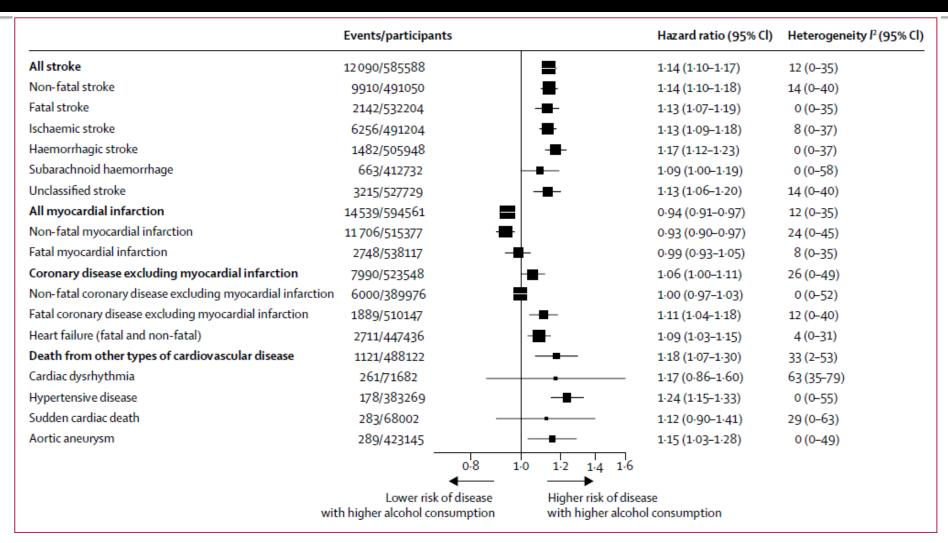
### Co-operations and support

- Colleagues and friends
  - Helmut Seitz
  - Marta Kalousová
  - Otto Lesch
  - Petr Popov
  - Michal Miovský
  - •
- Colleagues and laboratory staff from my department
- Studies were supported by grants given by the Czech Ministery of Health and the Czech Ministery of Education and Charles University



### Si nimium bibis, non diu eris in vivis.

### Hazard ratios for subtypes of cardiovascular outcomes in curent drinkers (>100 g /week )



## Calculation for protective effective of alcohol

- 100g/week = 15 g/day
- 200g/week = 30 g/day
- 15-30 g/day
- o,3-o,6 L beer (5og/L)
- 1-2 dl wine (150g/L)
- 0,3-0,9 dl Spirit (400g/L)